How to start RDM-services for Economists?

The example of EDaWaX

European Data Watch Extended

[<u>www.edawax.de</u>]

EDaWaX

Sven Vlaeminck -Publication Services-ZBW – Leibniz-Information Centre for Economics COAR Webinar, 2018-11-05

Leibniz-Informationszentrum Wirtschaft Leibniz Information Centre or Economics

in China (replication data) IN YOUPSIDE SHA JAHRBÜCHER FÜR NATIONALÖKONOMIE **UND STATISTIK** JOURNAL OF ECONOMICS AND STATISTICS Journal of Economics and Statistics X The Journal of Economics and Statistics (Jahrbücher für Nationalökonomie und A Statistik) is a scientific journal published in Germany since 1863, since 2016 by DeGruyter. The ... read more C Social Google+ D Twitter Facebook

Determinants of

Willingness to Bribe:

🚠 Dataset 🛛 O Activity Stream 🔚 Related

/ Journals / Journal of Economics and ... /Determinants of Willingness ...

Micro Evidence from Qijun Liu ; Yaping Peng the Educational Sector

doi:10.15456/jbnst.2015181.091913

Determinants of Willingness to Bribe: Micro Evidence from the Educational Sector in China (replication data)

We use a unique dataset based on reported direct personal bribes paid by arts students in China at examinations and in the college admissions process to study willingness to bribe. We find that individual willingness to bribe depends on personal characteristics rather than on the attributes of the admissions process at different colleges and universities. The perceived level of corruption, personal attitudes towards corruption, academic attainment, and the rank of a college are significant predictors of bribery. Based on self-reporting, students from middle-income families have a higher likelihood of engaging in bribery than students from poor or rich families. There are no significant gender differences in bribing behavior. We acknowledge and seek to account for the possibility of identity-confirming expressive behavior in the survey responses.

The excel file contains the data. The data source is explained in Section 5 in the paper. The definitions and description of the variables are provided in Table 2 in Section 5.4.

Data and Resources

Dataset bribery determinants The excel file contains the data. The data source is explained in Section 5.

A Explore -

readme file Some explanations on the dataset

A Explore -

Citation

Liu, Qijun; Peng, Yaping (2015): Determinants of Willingness to Bribe: Micro Evidence from the Educational Sector in China (replication data), Version: 1, Journal of Economics and Statistics, Dataset, http://dx.doi.org/10.15456/jbnst.2015181.091913

Related Publication

doi:10.1515/ibnst-2015-0205

China Corruption

university examinat.

bribery

expressive behavior university admissions



About ZBW

- World's largest specialst library for economics (founded 1919)
- Branches in Kiel and Hamburg (GER) \rightarrow 275 persons employed
- No campus, local use only secondary business, instead focus on supra-regional services, e.g.
 - Disciplinary portal <u>EconBiz</u> and subject repository <u>EconStor</u>

Intereconom

Journals Wirtschaftsdienst, Intereconomics and IREE


FCONBT7

Find Economic Literature.



FCONSTOR

Make Your Publications Visible.



IRF

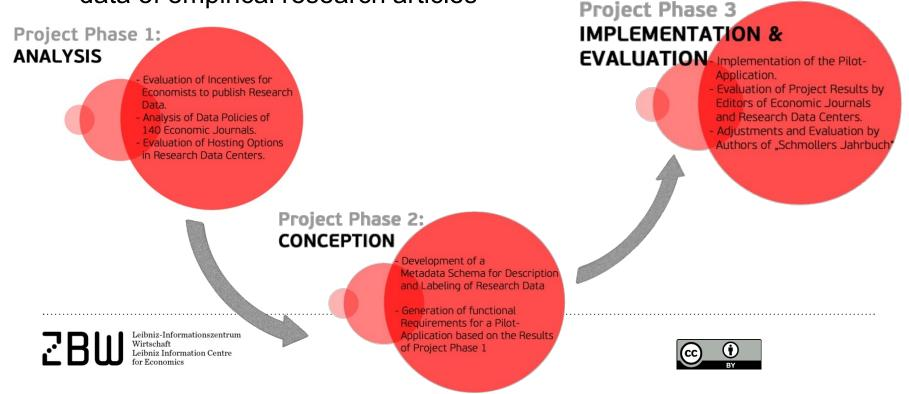






The project EDaWaX ("European Data Watch Extended")

- DFG funded project (2011-2013 & 2014-2016), our 1st RDM project
- Initiated by editors of economics journals and ZBW
- Mission: Development of a useful service for storing replication data of empirical research articles



Step 1: Analysis

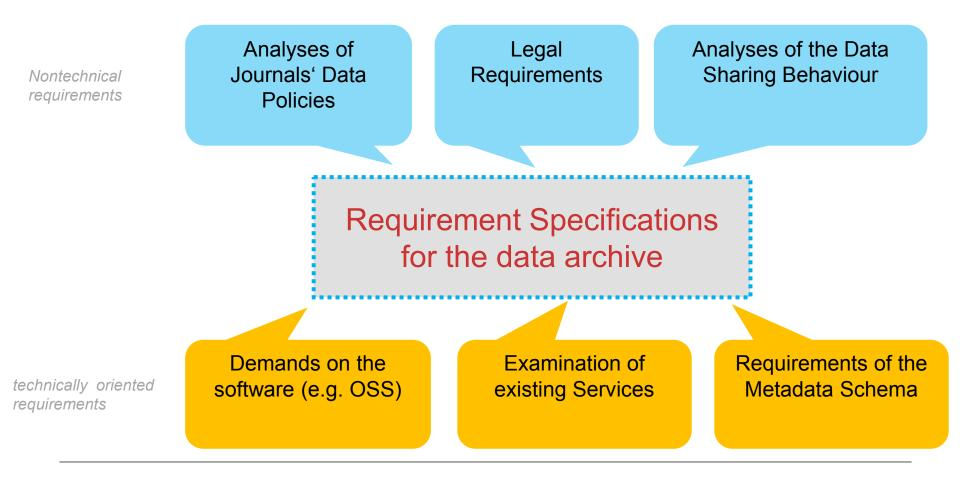
- Evaluation of journals' data policies (and thereby of data and software packages used in economic research)
- Analysis of the data sharing behaviour of economists (development of a theoretical model & evaluation of data sharing practises)
- Evaluation of existing data archival services for economics journals







Step 2: Conception of the Application











DIW SOEP RatSWD. ZBW Leibniz-Informationszentrum Wirtschaft Leibniz Information Centre for Economics Leibniz Information Centre for Economics

The EDaWaX Application (ZBW Journal Data Archive)

- Based on CKAN
- Metadata Schema: da|ra /DataCite (extended)
- Data upload: Authors
- Quality assurance: Editorial Offices



	JOURNAL DATA ARCHIUE Powered by ZBW	Datasets Journals Info Search
1	🖌 / Journals / Journal of	Economics and /Replication Data - Comparison
	Replication Data - Com- parison of Gross Value	🚠 Dataset 🧿 Activity Stream 🔚 Related
	Added and Production	Gabe de Bondt ; Stanimira Vasileva Kosekova doi:10.15456/jbnst.2018299.08313
		Replication Data - Comparison of Gross
	DE GRUTTER DE ROUTE DE GRUTTER	Value Added and Production
	JAHRBÜCHER FÜR NATIONALÖKONOMIE UND STATISTIK JOURNAL OF	Euro Area Growth Signals from Industrial Production: Warnings from a Comparison of Gross Value Added and Production
	ECONOMICS AND STATISTICS	This study compares industrial production and gross value added in volume terms in the euro area and euro area countries, because real GDP growth signals from industrial production growth might be misleading and earlier released industrial production growth is not one-to-one translated into industrial value added growth. This is an important issue for analysts and policy makers, because industrial production is a standard element in tools for nowcasting real GDP in real time. It also raises the question about the factors explaining these differences. Differences in terms of (changes in) quarterly growth between production and gross value added include sign reversals and can last for consecutive quarters. Persistent level differences might also exist. The explanatory factors for these differences are the treatment of prices, seasonality and coverage. Data limitations prevent a detailed analysis of the price
		factor, but the other two factors are more closely evaluated. It turns out that the relative importance of these factors varies over time and thus is difficult to assess ex ante for a specific quarter. A remedy is that statisticians further harmonize national accounts and short-term statistics as well as national practices for seasonal adjustment.
		Data and Resources
	Statistik) is a scientific journal published in Germany since 1863, since 2016 by	Readme.pdf "Read me" file explaining the data used for "Euro Area Growth Signals from
	DeGruyter. The read more	■ DATA_Euro area growth signals from industrial production.xls ▼ File with data used for Figures 1-8 and Table 1 in: "Euro Area Growth Signals
	🖻 Social	Citation
	👪 Google+	Ration Bondt, Gabe; Kosekova, Stanimira Vasileva (2018): Replication Data - Comparison of Gross Value Added
	Twitter	and Production. Version: 1. Journal of Economics and Statistics. Dataset. http://dx.doi.org/10.15456
	Facebook	/jbnst.2018299.083130 Related Publication

Step 3: Evaluation

- At the end of funding phase I, we broadly invited editors of economics journals to a workshop
- The aim was to evaluate the pilot application
- We received valueable feedback to improve the application
- The close connection with economic research ensured, that the application fits to the needs of the intended users.







Benefits of our approach

- The analysis work packages have been very useful to approximate to RDM in economics.
 - We learned a lot about the data and research methodology used by researchers in economics
 - We got information about the status quo in economists' data sharing culture and practises
- EDaWaX opened doors: towards learned societies, research data centres, and the research community
- The project helped to transform the perception of ZBW from an institution ,*that deals with books & journals*' towards a modern research infrastructure provider



Thank you for your attention!

...do you have questions or comments?

Sven Vlaeminck

ZBW – Leibniz-Information Centre for Economics Hamburg / Germany Tel.: +49 40 – 42834 419



s.vlaeminck@zbw.eu | www.edawax.de | http://journaldata.zbw.eu

Related Literature:

- <u>http://www.edawax.de/downloads/project-output-funding-phase-i/</u>
- <u>https://www.edawax.de/downloads/</u>
- <u>http://journaldata.zbw.eu/info</u>



